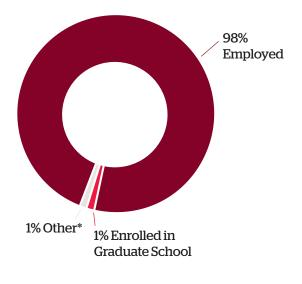
Springfield College Post-graduation Career Outcomes

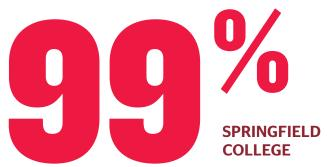
EDUCATION master's program

SCHOOL OF ARTS AND SCIENCES

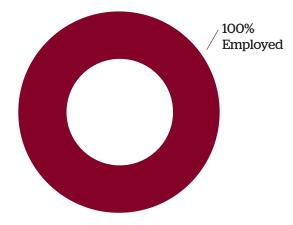


Successful Career Outcomes Rate

Data reported from the 2021-22 post-graduation survey



According to the National Association for Colleges and Employers, the average placement rate nationally for private colleges is 92 percent, and 86 percent for colleges in New England.



EDUCATION

Includes licensing options in early childhood education, elementary education, secondary education, special education, and non-licensure educational studies



SPRINGFIELD

COLLEGE

Notable Employers

Baystate Academy Charter Public School Early Childhood Education Center Springfield Jewish Community Center Summit Academy

*seeking employment, seeking continuing education, or not seeking

springfield.edu

2023 edition

EDUCATION

CAREER OUTCOMES SCHOOL OF ARTS AND SCIENCES

Employment

Company Name

Job Title

Baystate Academy Charter Public School Brightwood Elementary School Early Childhood Education Center Fidelity Investments Frank H. Freedman School German Gerena Community School John J. Duggan Academy Minnechaug Regional High School RK Finn Ryan Road School Springfield Central High School Springfield High School of Science and Technology Springfield Jewish Community Center Springfield Public Schools

Teacher Special Education Teacher Early Childhood Teacher Client Relationship Advocate Teacher Special Education Teacher Science Teacher English Language Arts Teacher Physical Education Teacher Math Teacher Early Learning Center Director Special Education Teacher Math Teacher

Location

Springfield, Mass. Springfield, Mass. Springfield, Mass. Boston, Mass. Springfield, Mass. Springfield, Mass. Wilbraham, Mass. Northampton, Mass. Springfield, Mass. Springfield, Mass. Springfield, Mass. Springfield, Mass.

This report uses data from the 2021-22 post-graduation survey, which is the most current Springfield College data available. The survey was administered in October 2022 to recent alumni who graduated in August 2021, December 2021, or May 2022. Information (the survey and institutional research) was collected from 473 bachelor degree recipients, with a 90 percent knowledge rate, and to 371 master/doctoral degree recipients, with a 92 percent knowledge rate for this program is 92 percent.

